Clinical and Economic Impact of the Treatment of Chronic Hepatitis C in Prison Inmates in Spain

Andrés Marco¹, Raquel Domínguez-Hernández² and Miguel Ángel Casado²

¹Prison Health Program. Institut Català De La Salut, Spain; ²Pharmacoeconomics & Outcomes Research Iberia (PORIB), Spain

BACKGROUND

- World Health Organisation recommends the treatment of all hepatitis C virus positive (HCV+) patients in order to achieve virus elimination¹.
- Although chronic hepatitis C (HC) prevalence amongst prisoners is high², many of them remain untreated.

OBJECTIVE

Evaluate long-term healthcare benefits and economic outcomes of treating prisoners with chronic HC treated with direct-acting antivirals (DAA) in Spain.

METHODS

- Comparators: Treatment with DAA versus no treatment for chronic HC prisoners.
- **Design**: A previously validated lifetime Markov model³⁻⁴ (Figure 1) was used to simulate the progress of the disease.
- Time horizon: Lifetime.
- Perspective: National Health System
- Target population: 4,408 chronic HC prisoners⁵⁻⁶ awaiting treatment in Spanish prisons.
- **Baseline characteristic population**: average age of 45 years, genotype distribution [49% (GT1), 1% (GT2), 24% (GT3) and 26% (GT4)] and fibrosis score [44% (F0-F1), 19% (F2), 16,% (F3) and 20% (F4)]⁷. All of them were identified from published Spanish prisoner studies⁷.

• Interventions:

- In the treatment cohort, of the total chronic HC prisoners it was assumed that 50% of the patients were treated in the first year and the remaining 50% in the second year, regardless of fibrosis status. The effectiveness was measured as sustained virological response (SVR) (95%) and it was obtained from Spanish real-world data⁸.
- Untreated patients progressed according to the natural history of the disease.

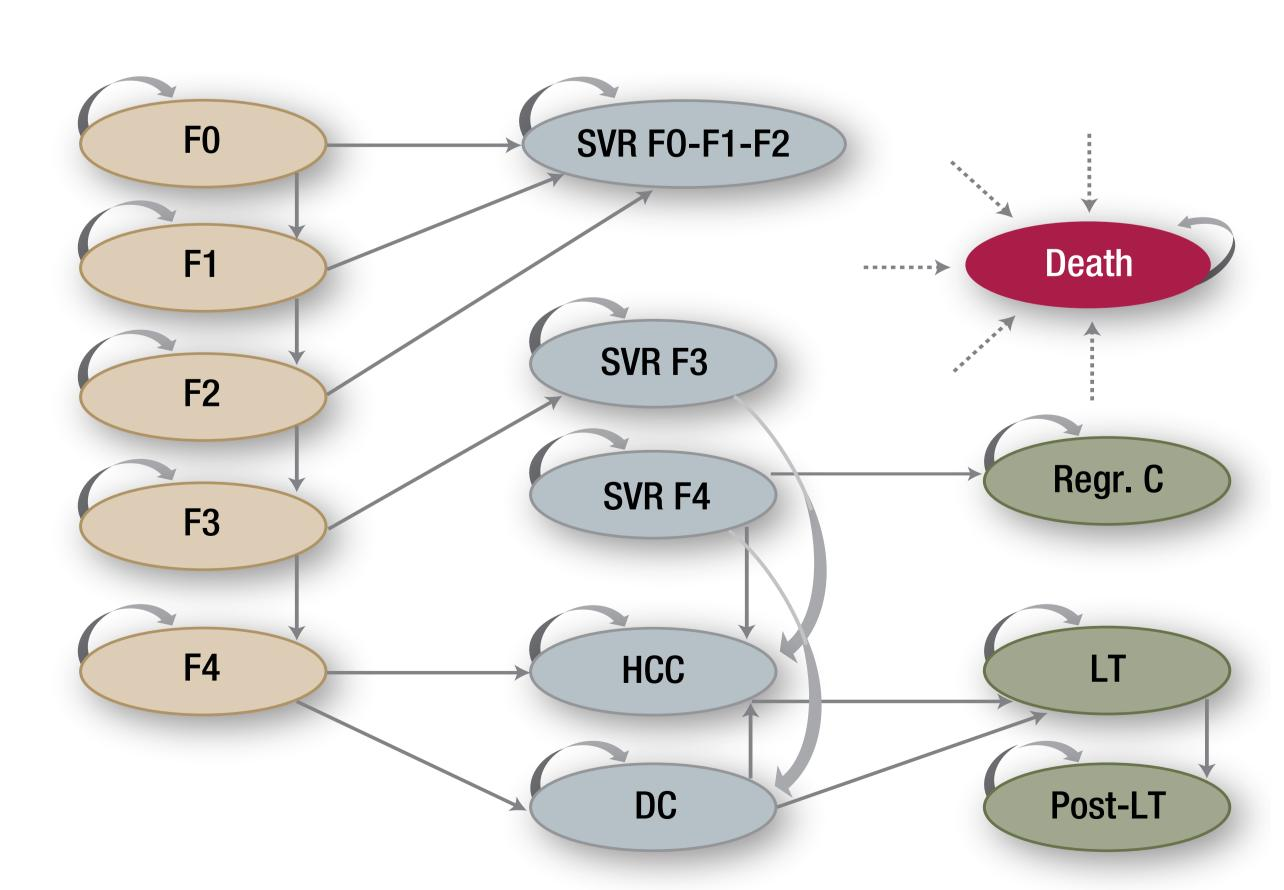
• Parameters:

- Transition probabilities through the health states of the Markov model and utilities for each state were obtained from the published literature²⁻³.
- The average pharmaceutical cost of DAA per patient (€20,594)⁸⁻⁹ was obtained from Spanish public sources. It was calculated from the total number of patients treated² during the Strategic plan for tackling HC in the Spanish National Health System and the pharmaceutical total cost of the same period⁸. Medical costs of each health state were collected from Spanish studies³⁻⁴.

Healthcare benefits and economic outcomes measures:

- Cumulative incidence of decompensated cirrhosis (DC), hepatocellular carcinoma (HCC), liver transplant (LT) and liver-related deaths.
- Life-Years gained (LYG), Quality-Adjusted Life Years (QALY).
- Total costs.
- Incremental cost-utility ratio (ICUR).
- **Discount rate**: 3% annual¹⁰ was applied for costs and health outcomes.
- Willingness-to-pay (WTP) thresholds: €22,000¹¹ to €30,000¹² per QALY.
- **Sensitivity analysis**: one-way sensitivity analyses (OWSA) were conducted to asses the effect of the uncertainty of key model inputs.

Figure 1. Markov model structure for chronic hepatitis C



METAVIR scoring system: F0, no fibrosis; F1, mild fibrosis; F2, moderate fibrosis; F3, severe fibrosis; F4, cirrhosis; DC, decompensated cirrhosis; HCC, hepatocellular carcinoma; LT, liver transplant; Regr. C, regression cirrhosis; SVR: Sustained Virological Regrands

• Patients entered the model distributed between the fibrosis states and transitioned between the different health states or remained for each 1-year model cycle.

RESULTS

• DAA treatment compared to no treatment yielded 5.0 additional QALY (21.2 vs 16.2) with an incremental total cost of €3,473 (€24,088 vs €20,615) resulting in an ICER of €690 per QALY gained per patient (Table 1).

Table 1. Cost-effectiveness results per patient (Base case)

Total Cost
QALYs
ICUR

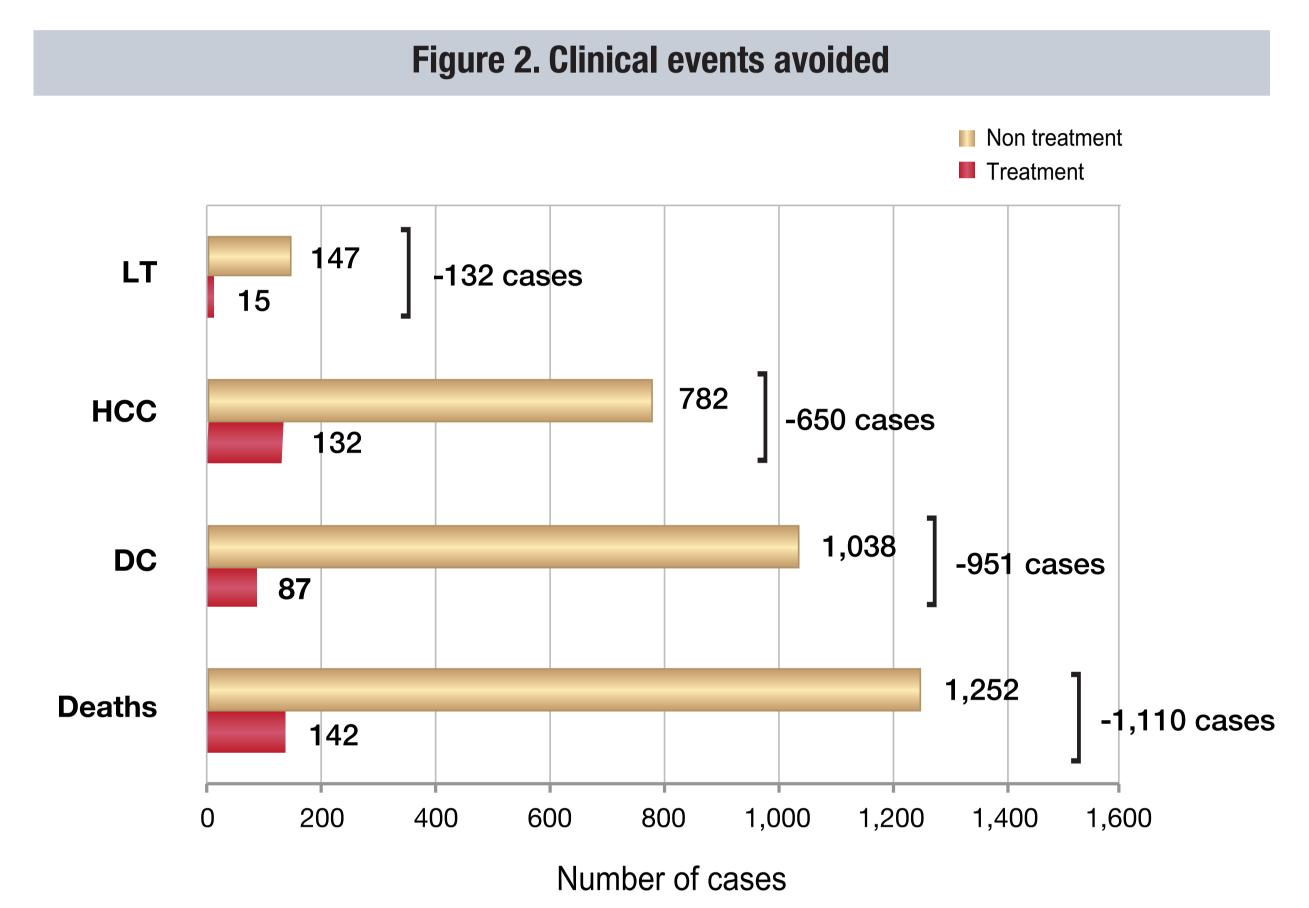
Icuration
€24,088
21.2

Non treatment cohort
€20,615
16.2

Difference (Treatment vs Non treatment)
€3,473
5.0
€690

QALY, Quality-adjusted life years; ICUR, incremental cost-utility ratio.

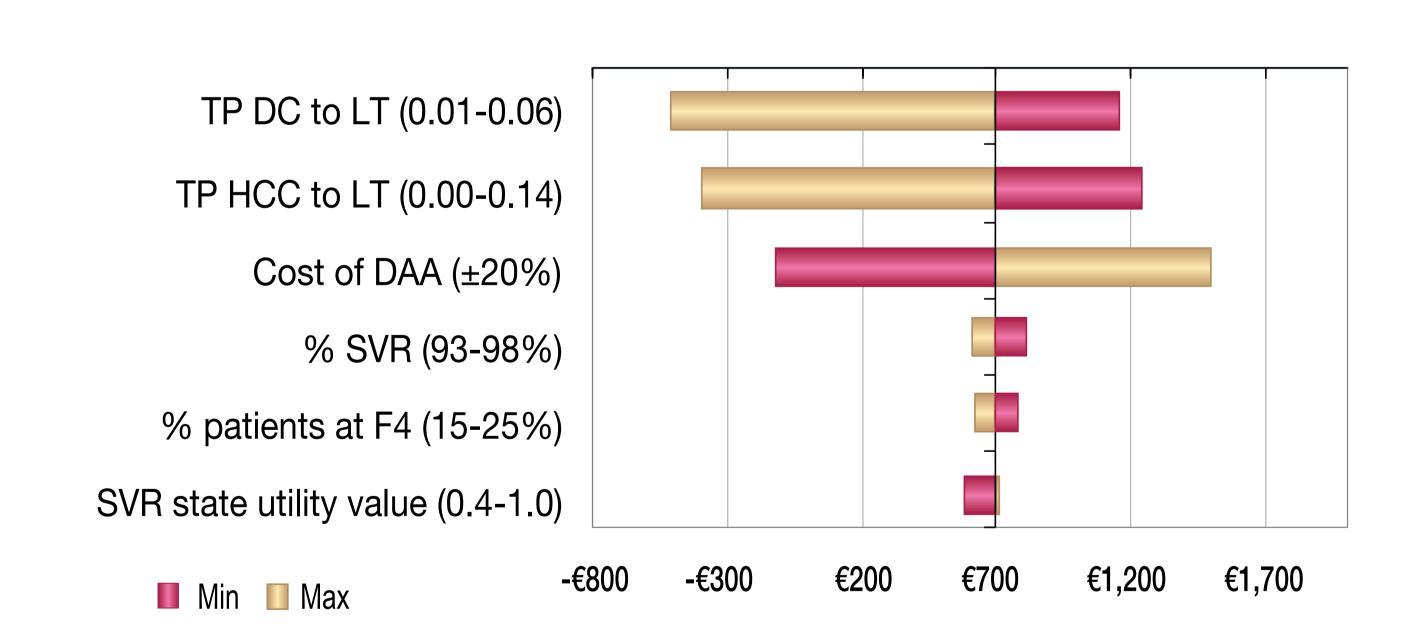
• The model estimated a reduction in liver complications in the DAA treated cohort of 92% in DC, 83% in HCC and 88% of liver-related deaths, avoiding 132 LT (90%) (Figure 2). In addition, savings of €104 M would be generated in the management of liver complications: €15 M in DC, €21 M in HCC and €68 M in LT.



DC, decompensated cirrhosis; HCC, hepatocellular carcinoma; LT, liver transplant; Deaths, liver-related deaths.

• OWSA confirmed the robustness of results to changes in the model variables. The parameters with the greatest influence on the results were the transition probabilities of receiving a LT from either DC and HCC and DAA costs (Figure 3).

Figure 3. Sensitivity analysis results: Tornado Diagram



DAA, direct-acting antiviral; DC, decompensated cirrhosis; HCC, hepatocellular carcinoma; LT, liver transplant; SVR, sustained virological response; TP, transition probability.

CONCLUSION

DAA treatment of all prisoners with chronic hepatitis C who are currently awaiting treatment in Spanish prisons not only decreases morbidity, mortality and the need for liver transplantation, but is also an efficient strategy with an ICUR below accepted WTP thresholds.

REFERENCES

- 1. World Health Organization. Available from: http://www.who.int/hepatitis/es/
- 2. Crespo J, et al. Rev Esp Sanid Penit 2017;19:70-3.
- Turnes J, et al. Gastro Hepatol 2017;40:433-46.
 Turnes J, et al. Rev Esp Enferm Dig. 2017;109:809-17.
- 5. Secretaria General de Instituciones Penitenciarias. Programa de prevención y control del HIV y hepatitis C en Instituciones Penitenciarias. Available from: https://www.mscbs.gob.es/
- 6. Cortes Generales. Diario de Sesiones Senado. Comisión de Interior (Nov 2017-N°197). Available from: http://www.senado.es
- 7. Daivozadeh G, et al. Enferm Infecc Microbiol Clin 2016;34:1-59.
- 8. Plan estratégico para el abordaje de la hepatitis C en el Sistema Nacional de Salud (PEAHC). Ministerio de Sanidad, Consumo y Bienestar Social (MSCBS). Available from: https://www.mscbs.gob.es/
- 9. Ministerio de Hacienda y Administraciones Públicas. Available from: http://www.mineco.gob.es
- 10. López Bastida J, et al. Gac Sanit. 2010;24;154-70.
- Vallejo-Torres L, et al. Health Econ. 2018;27:746-61.
 Sacristán JA, et al. Gac Sanit 2002;16:334-43.



Designed by

[DOTB]

pharmacoeconomics & outcomes research iberia